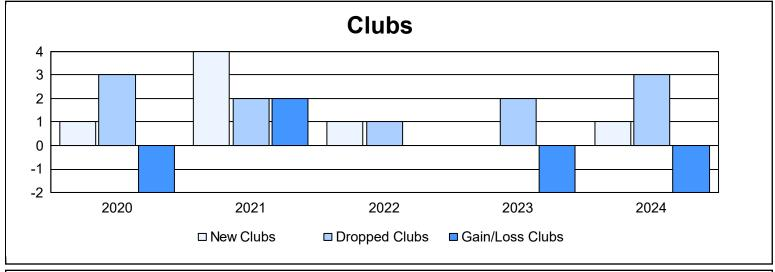
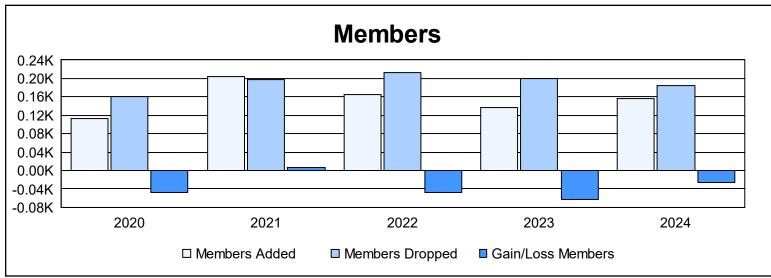
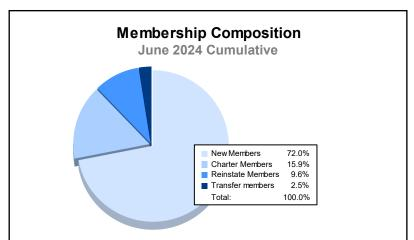
District 14 G

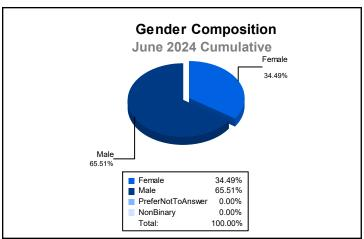
As of June 2024 Cumulative

Year	New Clubs	Dropped Clubs	Gain/ Loss Clubs	New Members	Charter Members	Reinstate Members	Transfer Members	Total Member Added	Total Members Dropped	Gain/ Loss Members
2019-2020	1	3	-2	92	17	2	2	113	160	-47
2020-2021	4	2	2	90	95	19	0	204	198	6
2021-2022	1	1	0	128	30	5	3	166	213	-47
2022-2023	0	2	-2	117	2	6	12	137	200	-63
2023-2024	1	3	-2	113	25	15	4	157	184	-27
Average	1	2	-1	108	34	9	4	155	191	-36









MBR0065 Page 2 of 2 9/11/2024 1:35:59PM